### INCIDENT COMMAND SYSTEM

# For Fire Department Structure Fire Operations ICS-SF



Firefighting RESources of California Organized for Potential Emergencies

Revised November 1, 1994

This document contains information relative to the Incident Command System (ICS) component of the National Incident Management System (NIMS). This is the same Incident Command System developed by FIRESCOPE.

Additional information and documentation can be obtained from the following sources:

OES FIRESCOPE OCC
Document Control
2524 Mulberry Street
Riverside, CA 92501-2200
(951) 320-6199
Fax (951) 784-3026

### **CONTENTS**

Contents	. Т
Forward	.2
Command Guidelines	.3
Responsibilities of Command	. 4
Functions of Command	. 4
Establishing Command	. 4
Command Options	.5
Transfer of Command	.6
General Considerations	.8
Command Structure	.9
Incident Command System Operations	.9
Command Organization1	10
Command Structure – Basic Organization1	1
Division/Group Guidelines1	16
Command Structure - Expanding the Organization1	8
Expanding the Organization – Sections1	19
Expanding the Organization – Branches2	21
The Incident Commander3	
Command Staff3	31
Single/Unified Command3	33
Single Command – Incident Commander3	33
Unified Command3	
Single/Unified Command Differences3	36
Appendix A: Glossary of Terms A-	
Appendix B: Integrated CommunicationsB-	-1
Appendix C: Sample – Tactical Worksheets	

#### **FORWARD**

Incident Command System for Fire Department Structure Fire Operations

The purpose of the Incident Command System (ICS) is to provide for a systematic development of a complete, functional command organization designed to allow for single or multi-agency use which increases the effectiveness of command and firefighter safety.

This system combines command strategy with organizational guidelines and is designed to be used primarily for structural fire incidents. Much of the organizational design is applicable to other types of emergency incidents.

The key elements of the system are:

- The systematic development of a complete, functional organization with the major functions being Command, Operations, Planning, Logistics, and Finance/Administration.
- Designed to allow for multi-agency adoption in federal, state, and local fire agencies.
   Therefore, organizational terminology used in the ICS is designed to be acceptable to al levels of government.
- Designed to be the basic, everyday operating system for <u>all</u> incidents within each agency. Therefore, the transition to large and/or multi-agency operations requires a minimum of adjustment for any of the agencies involved.
- The organization builds from the ground up, with the management of all major functions
  initially being the responsibility of one or just a few persons. Functional units are designed to
  handle the most important incident activities. As the incident grows in size and/or
  complexity, functional unit management is assigned to additional individuals in order to
  maintain a reasonable span of control and efficiency.
- Designed on the premise that the jurisdictional authority of the involved agencies will not be compromised. Each agency having legal responsibility within its jurisdiction is assumed to have full command authority within its jurisdiction at all times. Assisting agencies will normally function under the direction of the Incident Commander appointed by the jurisdiction within that the incident occurs.
- Multi-jurisdictional incidents will normally be managed under a Unified Command management structure involving a single Incident Command Post and a single Incident Action Plan – applicable to all agencies involved in the incident.
- The system is intended to be staffed and operated by qualified personnel from any agency, and a typical incident could involve the use of personnel from a variety of agencies, working in many different parts of the organization.
- The system expands and contracts organizationally based upon the needs of the incident.
   Span-of-control recommendations are followed closely; therefore, the organizational structure is never larger than required.

Although the focus of this document is structural fire – the document recognizes the importance t the fire service of coordinating incident response with responders of other disciplines, such as medical, law enforcement, and public works. An effective incident management system must provide an integrated multi-discipline approach. The ICS model, while capitalizing on the strengths of Fireground Command, provides an overall structure that allows the successful integration of multiple disciplines, allowing application to the "all risk" nature of emergency incidents.

Other response disciplines (law enforcement, public works) are encouraged to address their specific tactical needs within the Command/Operations Sections in the detail given to Fireground Command, while retaining the overall ICS structure. On multi-discipline incidents, experience has proven the critical necessity of integrating response agencies into one operational organization managed and supported by one structure. For this reason, the ICS supports an integrated, multi-discipline organization over separate incident management systems for each organization.

The FIRESCOPE Program believes that any incident management system should be guidelines – driven for the following reasons:

- Written guidelines reflect department policy on incident management.
- Guidelines provide a standardized approach to managing any incident.
- Guidelines provide predictable approaches to incident management.
- Guidelines should be applied routinely.
- Guidelines provide a training tool for firefighter reference.
- Guidelines provide a baseline for critiques and review of incidents.
- Guidelines make the Incident Commander's operations more effective.

This model reflects a guidelines approach to the overall organization structure of the ICS.

#### **COMMAND GUIDELINES**

**Purpose:** Fire Departments respond to a wide range of emergency incidents. This guideline identifies standard operating guidelines that can be employed in establishing command. The system provides for the effective management of personnel and resources providing for the safety and welfare of personnel. It also establishes guidelines for the implementation of all components of ICS for structural/fire operations.

### Command Guidelines are designed to:

- Fix the responsibility for command on a specific individual through a standard identification system, depending on the arrival sequence of members, companies, and chief officers.
- Ensure that a strong, direct, and visible command will be established from the onset of the incident.
- Establish an effective incident organization defining the activities and responsibilities assigned to the Incident Commander and to other individuals operating within ICS.
- Provide a system to process information to support incident management, planning, and decision making.
- Provide a system for the orderly transfer of command to subsequent arriving officers.

<u>Responsibilities of Command</u> The Incident Commander is responsible for the completion of the tactical priorities. The tactical priorities are:

- 1. Remove endangered occupants and treat the injured.
- 2. Stabilize the incident and provide for life safety.
- 3. Conserve property.
- 4. Provide for the safety, accountability, and welfare of personnel. This priority is ongoing throughout the incident.

ICS is used to facilitate the completion of the tactical priorities. The INCIDENT COMMANDER is the person who drives ICS towards that end. The Incident Commander is responsible for building an ICS organization that matches the organizational needs of the incident to achieve the completion of the tactical priorities for the incident. The Functions of Command define standard activities that are performed by the Incident Commander to achieve the tactical priorities.

### **Functions of Command** The functions of Command include:

- Assume and announce command and establish an effective operating position (Incident Command Post).
- Rapidly evaluate the situation (size up).
- Initiate, maintain, and control the communications process.
- Identify the overall strategy, develop an Incident Action Plan, and assign companies and personnel consistent with plans and standard operating guidelines.
- Develop an effective ICS organization.
- Provide tactical objectives.
- Review, evaluate, and revise (as needed) the Incident Action Plan.
- Provide for the continuity, transfer, and termination of command.

The Incident Commander is responsible for all of these functions. As command is transferred, so is the responsibility for these functions. The first five (5) functions must be addressed immediately from the initial assumption of command.

**Establishing Command** The first fire department member or unit to arrive at the scene shall assume command of the incident. The initial Incident Commander shall remain in command until command is transferred or the incident is stabilized and terminated:

- 1. The first unit or member on the scene must initiate whatever parts of ICS are needed to effectively manage the incident scene.
- 2. A single company incident (trash fires, single patient EMS incidents, etc.) may only require that company or unit acknowledge their arrival on the scene.
- 3. For incidents that require the commitment of multiple Companies or units, the first unit or member on the scene must establish and announce "command", and develop an ICS organization appropriate for the incident.

The first arriving fire department unit activates the command process by giving an initial radio report. The **Radio Report** should include:

- 1. Unit designation of the unit arriving on the scene.
- 2. A brief description of the incident situation (i.e., building size, occupancy, Haz Mat release, multi-vehicle accident, etc.)
- 3. Obvious conditions (working fire, Haz Mat spill, multiple patients, etc.).
- 4. Brief description of action taken.
- 5. Declaration of Strategy (this applies to structure fires).
- 6. Any obvious safety concerns.
- 7. Assumption, identification, and location of Incident Commander.
- 8. Request or release resources as required.

**Radio Designation:** The radio designation "Incident Commander" or "IC" will be used along with the geographical location of the incident (i.e., "7<sup>th</sup> Street Incident Commander", "Metro Center IC"). This designation will not change throughout the duration of the incident. The designation of "Incident Commander" or "IC" will remain with the officer currently in command of the incident throughout the event.

### Example:

**For an offensive structure fire -** "Engine Eleven is on the scene of a large two story school with a working fire on the second floor. Engine Eleven is laying a supply line and going in with a handline to the second floor for search and rescue. This is an offensive fire attack. Engine Eleven will be 7<sup>th</sup> Street Incident Commander."

**For a defensive structure fire –** "Engine One is on the scene of a medium size warehouse fully involved with exposures to the east. Engine One is laying a supply line and attacking the fire with a master stream and handline to the exposure for search and rescue and fire attack. This is a defensive fire. Engine One will be Buckeye IC."

**For an EMS incident –** "Ladder Eleven is on the scene with a multi-vehicle accident. Give me the balance of a First Alarm medical with three ambulances. Ladder Eleven will be Parkway IC."

**For a single Company incident –** "Engine Six is on the scene of a dumpster fire with no exposures. Engine Six can handle."

Command Options The responsibility of the first arriving unit or member to assume Incident Commander of the incident presents several options, depending on the situation. If a Chief Officer, member, or unit without tactical capabilities (i.e., staff vehicle, no equipment, etc.) initiates command, the establishment of an Incident Command Post should be a top priority. At most incidents the initial Incident Commander will be a Company Officer. The following command options define the Company Officer's direct involvement in tactical activities and the modes of command that may be utilized.

**Nothing Showing Mode:** These situations generally require investigation by the initial arriving company while other units remain in a staged mode. The officer should go with the company to investigate while utilizing a portable radio to command the incident.

**Fast Attack Mode:** Situations that require immediate action to stabilize and requires the Company Officer's assistance and direct involvement in the attack. In these situations the Company Officer goes with the crew to provide the appropriate level of supervision. Examples of these situations include:

- Offensive fire attacks (especially in marginal situations).
- Critical life safety situations (i.e., rescue) that must be achieved in a compressed time.
- Any incident where the safety and welfare of firefighters is a major concern.
- Obvious working incidents that require further investigation by the Company Officer.

Where fast intervention is critical, utilization of the portable radio will permit the Company Officer's involvement in the attack without neglecting Incident Commander responsibilities. The Fast Attack mode should not last more than a few minutes and will end with one of the following:

- a. The situation is stabilized.
- b. The situation is not stabilized and the Company Officer <u>must withdraw to the exterior</u> and establish an Incident Command Post. At some time, the Company Officer must decide whether or not to withdraw the remainder of the crew, based on the crew's capabilities and experience, safety issues, and the ability to communicate with the crew. No crew should remain in a hazardous area without radio communications capabilities.
- c. Command is transferred to another Higher Ranking Officer. When a Chief Officer is assuming command, the Chief Officer may opt to return the Company Officer to his/her crew, or assign him/her to a subordinate position.

**Command Mode:** Certain incidents, by virtue of their size, complexity, or potential for rapid expansion, require immediate strong, direct, overall command. In such cases, the Company Officer will initially assume an exterior, safe, and effective command position and maintain that position until relieved by a Higher Ranking Officer. A tactical worksheet shall be initiated and utilized to assist in managing this type of incident (see Appendix C).

If the Company Officer selects the command mode, the following options are available regarding the assignment of the remaining crew members:

- a. The Company Officer may "move up" within the company and place the company into action with two or more members. One of the crew members will serve as the acting Company Officer and should be provided with a portable radio. The collective and individual capabilities and experience of the crew will regulate this action.
- b. The Company Officer may assign the crew members to work under the supervision of another Company Officer. In such cases, the Company Officer assuming command must communicate with the Company Officer of the other company and indicate the assignment of those personnel.
- c. The Company Officer may elect to assign the crew members to perform staff functions to assist Incident Commander.

A Company Officer assuming command has a choice of modes and degrees of personal involvement in the tactical activities, but continues to be fully responsible for the Incident Commander functions. The initiative and judgment of the Company Officer are of great importance. The modes identified are guidelines to assist the Company Officer in planning appropriate actions. The actions initiated should conform with one of the above mentioned modes of operation.

<u>Transfer of Command</u> Command is transferred to improve the quality of the ICS organization. The following guidelines outline the transfer of command process. The transfer of command through various ranking officers must be predetermined by the local departments. Below is an example:

- The first fire department member arriving on the scene will automatically assume command.
   This will normally be a Company Officer, but could be <u>any</u> fire department member up to and including the Fire Chief.
- 2. The first arriving Company Officer will assume command after the transfer of command procedures have been completed (assuming an equal or higher ranking officer has not already assumed command).
- 3. The first arriving Chief Officer should assume command of the incident following transfer of command procedures.
- 4. The second arriving Chief Officer should report to the Incident Command Post for assignment.
- 5. Later arriving, higher-ranking Chief Officers may choose to assume command or assume adviser positions.
- 6. Assumption of command is discretionary for Assistant Chiefs and the Fire Chief.

**Passing Command** In certain situations, it may be advantageous for a first arriving Company Officer to pass command to the next company ON THE SCENE. This is indicated when the initial commitment of the first arriving company requires a full crew (i.e., high-rise or an immediate rescue situation) and another company is on the scene.

"Passing Command" to a unit is not on the scene creates a gap in the command process and compromises incident management. To prevent this "gap", COMMAND SHOULD NOT BE PASSED TO AN OFFICER WHO IS NOT ON THE SCENE. It is preferable to have the initial arriving Company Officer continue to operate in the fast attack mode until command can be passed to an on-scene unit.

When a Chief Officer arrives at the scene at the same time as the initial arriving company, the Chief Officer should assume command of the incident.

Should a situation occur where a later arriving Company or Chief Officer cannot locate or communicate with command (after several radio attempts), they will assume and announce their assumption of command and initiate whatever actions are necessary to confirm the safety of the missing crew.

### Within the chain of command, the actual transfer of command will be regulated by the following guidelines:

- 1. The officer assuming command will communicate with the person being relieved by radio or face-to-face. Face-to-face is the preferred method to transfer command.
- 2. The person being relieved will brief the officer assuming command indicating at least the following:
  - a. Incident conditions (fire location and extent, Haz Mat spill or release, number of patients, etc.)
  - b. Incident Action Plan
  - c. Progress towards completion of the tactical objectives
  - d. Safety considerations
  - e. Deployment and assignment of operating companies and personnel
  - f. Appraisal of need for additional resources
- 3. The person being relieved of command should review the tactical worksheet with the officer assuming command. This sheet provides the most effective framework for command transfer as it outlines the location and status of personnel and resources in a standard form that should be well known to all members.
  - The person being relieved of command will be assigned to best advantage by the officer assuming command.
- 4. Whenever a transfer of command occurs, this change in Incident Commander must be announced.

<u>General Considerations</u> The response and arrival of additional ranking officers on the incident scene strengthens the overall ICS organization. As the incident escalates, the Incident Commander should use these subordinate officers as needed.

A fire department's communications guidelines should include communications necessary to gather and analyze information to plan, issue orders, and supervise operations. For example:

- Assignment completed
- Additional resources required
- Unable to complete
- Special information

The arrival of a ranking officer on the incident scene does not mean that command has been transferred to that officer. Command is only transferred when the outlined transfer-of-command process has been completed.

Chief Officers and Staff Personnel should report directly to a designated location for assignment by the Incident Commander.

The Incident Commander has the overall responsibility for managing an incident. Simply stated, the Incident Commander has complete authority and responsibility for the incident.\* If a higher ranking officer wants to affect a change in the management of an incident, they must first be on the scene of the incident, then utilize the transfer-of-command guideline.

\*Anyone can effect a change in incident management in extreme situations relating to safety by notifying the Incident Commander and initiating corrective action.

#### **COMMAND STRUCTURE**

It will be the responsibility of the Incident Commander to develop an organizational structure utilizing standard operating guidelines as soon as possible after arrival and implementation of initial tactical control measures. The size and complexity of the organizational structure, obviously, will be determined by the scope of the emergency.

Incident Command System Operations The ICS should be considered the basic incident management system to be used on any size or kind of incident. The only change in using the ICS on a very large incident rather than a small incident is the method of growth of the basic emergency management organization to meet the increased needs. Thus, the full establishment of the ICS should be viewed as an extension of the existing incident organization. The determination to expand the organization will be that of the Incident Commander and would be done when a determination is made that the initial attack or reinforced attack will be insufficient. That determination would be made by the Incident Commander at the scene.

**ICS Organizational Development** The following examples are guides in using the basic ICS organization for various size incidents:

Initial Response	1-5 Increments/First Alarm
Reinforced Response	Greater Alarm/Mutual Aid

**Initial Response** The first arriving unit or officer will assume command until arrival of a higher ranking officer.

Upon arrival of a higher ranking officer, they will be briefed by the on-scene Incident Commander. The higher ranking officer will then assume command. This transfer of command is to be announced. The officer being relieved of command responsibilities will be reassigned by the new Incident Commander.

**Reinforced Response** A reinforced response will be initiated when the on-scene Incident Commander determines that the initial response resources will be insufficient to deal with the size or complexity of the incident.

<u>Command Organization</u> The ICS organization must develop at a pace that stays ahead of the tactical deployment of personnel and resources. In order for the Incident Commander to manage the incident, they must first be able to direct, control, and track the position and function of all operating companies. Building an ICS organization is the best support mechanism the Incident Commander can utilize to achieve the harmonious balance between managing personnel and incident needs. Simply put, this means:

Large scale and complex incidents = Large ICS organization

Small scale and "simple" incidents = Small ICS organization

The Incident Commander should have more people working than commanding.

The basic configuration of command includes three levels:

Strategic level – Overall direction of the incident

Tactical level – Assigns operational objectives

Task level – Specific tasks assigned to companies

The strategic level involves the overall command of the incident. The Incident Commander is responsible for the strategic level of the ICS organization. The Incident Action Plan should cover all strategic responsibilities, all tactical objectives, and all support activities needed during the entire operational period. The Incident Action Plan defines where and when resources will be assigned to the incident to control the situation. This plan is the basis for developing an ICS organization, assigning <u>all</u> resources, and establishing tactical objectives. The strategic level responsibilities include:

#### OFFENSIVE or DEFENSIVE

These should be well defined in S.O.G.'s:

- Determining the appropriate strategy
- Establish overall incident objectives
- Setting priorities
- Develop an Incident Action Plan
- Obtaining and assigning resources
- Predicting outcomes and planning
- Assigning specific objectives to tactical level units

The tactical level directs operational activities towards specific objectives. Tactical level officers include Branch Directors, Division/Group Supervisors, who are in charge of grouped resources. Tactical level officers are responsible for specific geographic areas or functions, and supervising assigned personnel. A tactical level assignment comes with the authority to make decisions and assignments, within the boundaries of the overall plan and safety conditions. The accumulated achievements of tactical objectives should accomplish the strategy as outlined in the Incident Action Plan.

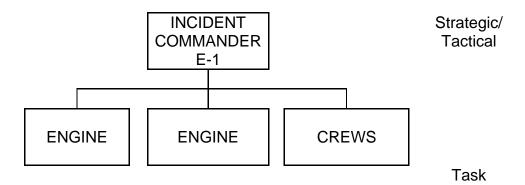
<u>Command Structure – Basic Organization</u> The task level refers to those activities normally accomplished by individual companies or specific personnel. The task level is where the work is actually done. Task level activities are routinely supervised by Company Officers. The accumulated achievements of task level activities should accomplish tactical objectives.

### **Examples:**

The most basic ICS organization combines all three levels of command (Strategic, Tactical, and Task). The Company Officer on a single engine response to a dumpster fire determines the strategy and tactics, and supervises the crew doing the task.



The basic structure for a "routine" incident, involving a small number of companies, requires only two levels of command (Strategic/Tactical and Task). The role of command combines the strategic and tactical levels. Companies report directly to the Incident Commander and operate at the task level.

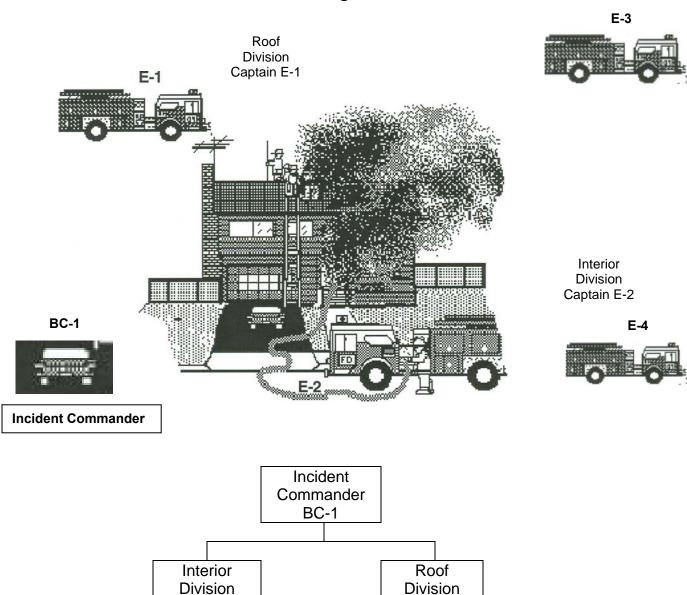


**Command Structure (Division/Group)** The terms Divisions or Groups are tactical level management units that organize companies. Divisions represent geographic operations, and groups represent functional operations. The following examples illustrate the use of these terms:

### **Tactical Level Officers (Division/Group)**

As an incident escalates the Incident Commander should group companies to work in Division/Groups. A Division is the organizational level having responsibility for operations within a defined geographic area. In order to effectively use the Division terminology, a department must have a designated method of dividing an incident scene.

### **Division Designation**



Captain E-2

E-2

E-4

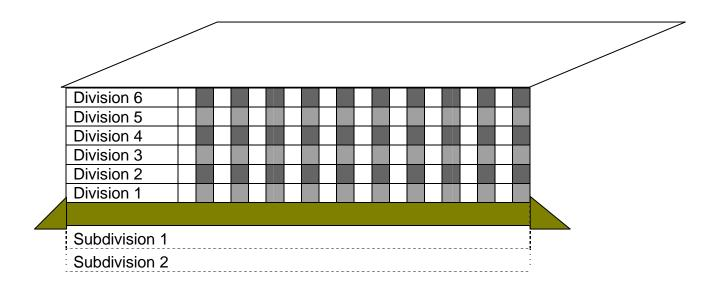
Captain E-1

E-1

E-3

### Division Designation Tactical Assignments for a Multi-Story Incident

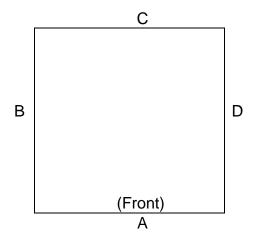
In multi-story occupancies, divisions will usually be indicated by floor number (Division 6 indicates sixth floor). When operating in levels below grade such as basements, the use of subdivisions is appropriate.



Exterior designations are identified by alpha letter identifiers. Starting at the front of a building and progressing clockwise around the building as illustrated.

Note: For clarity during radio communications, the phonetic designations of "Alpha," "Bravo," "Charlie," and "Delta" may be used.

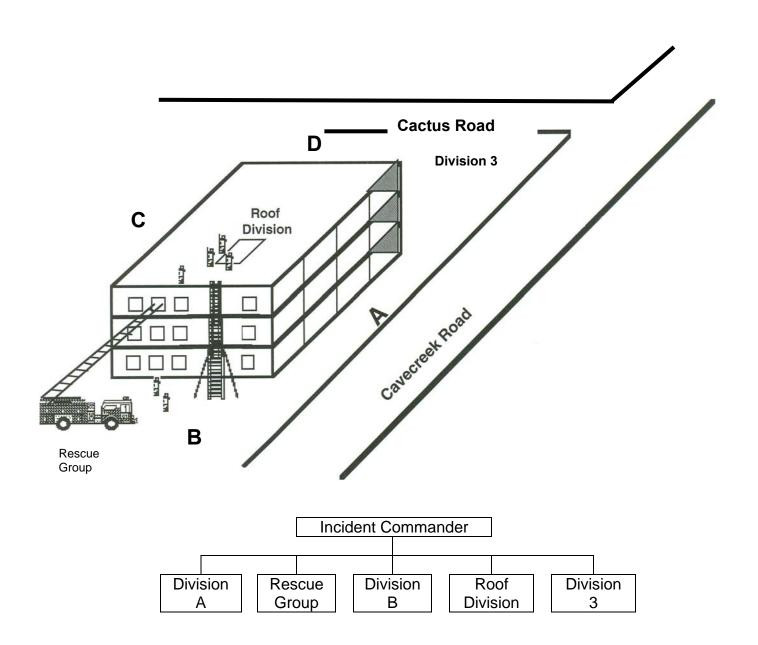
For example: "IC – Division Delta."



## November 1994 ICS-SF Division/Group Designation

A Division is that organization level having responsibility for operations within a defined geographic area. The Division level is organizational between Single Resources, Task Force, or the Strike Team and the Branch.

Groups are an organizational level responsible for a specified functional assignment at an incident. Examples are Salvage Group, Search and Rescue Group, Haz Mat Group, and Medical Group.



### Command Structure: Division/Group, Basic Operational Approach

The use of Divisions/Groups in the ICS organization provides a standard system to divide the incident scene into smaller subordinate management units or areas.

Complex emergency situations often exceed the capability of one officer to effectively manage the entire operation. Divisions/Groups reduce the span-of-control to more manageable smaller-sized units. Divisions/Groups allow the Incident Commander to communicate principally with these organizational levels, rather than multiple, individual Company Officers providing for effective command and incident scene organization. Generally, Division/Group responsibilities should be assigned early in the incident, typically to the first company assigned to a geographic area or function. This early establishment of Division/Group provides an effective Incident Command organization framework on which the operation can be built and expanded.

The number of Divisions/Groups that can be effectively managed by the Incident Commander varies. Normal span-of-control is three to seven. In fast moving, complex operations, a span-of-control of no more than five Divisions/Groups is indicated. In slower moving less complex operations, the Incident Commander may effectively manage more Divisions/Groups.

Where the number of Divisions/Groups exceeds the span-of-control that the Incident Commander can effectively manage, the incident organization can be expanded to meet incident needs, by assigning an Operations Section Chief. The Operations Section is responsible for the Branches, Divisions/Groups. Each Branch is responsible for several Divisions/Groups and should be assigned a separate radio channel if available.

Division/Group guidelines provide an array of major functions which may be selectively implemented according to the needs of a particular situation. This places responsibility for the details and execution of each particular function on a Division/Group.

When effective Divisions/Groups have been established, the Incident Commander can concentrate on overall strategy and resource assignment, allowing the Division/Group Supervisor to supervise their assigned units. The Incident Commander determines strategy and assigns tactical objectives and resources to the Divisions/Groups. Each Division/Group Supervisor is responsible for the tactical deployment of the resources at their disposal, in order to complete the tactical objectives assigned by the Incident Commander. Division/Group Supervisors are also responsible for communicating needs and progress to Incident Commander.

Divisions/groups reduce the overall amount of radio communications. Most routine communications within a Division/Group should be conducted in a face-to-face manner between Company Officers and their Division/Group Supervisor. This process reduces unnecessary radio traffic and increases the ability to transmit critical radio communications.

The safety of firefighting personnel represents the major reason for establishing Divisions/Groups. Each Division/Group Supervisor must maintain communication with assigned companies to control both their position and function. The Division/Group Supervisor must constantly monitor all hazardous situations and risks to personnel. The Division/Group Supervisor must take appropriate action to ensure that companies are operating in a safe and effective manner.

### The Incident Commander should begin to assign Divisions/Groups based on the following factors:

• Situations that will eventually involve a number of companies or functions, beyond the capability of the Incident Commander to directly control. The Incident Commander should initially assign Division/Group responsibilities to the first companies assigned to a geographic area or function until Chief Officers are available.

- When the Incident Commander can no longer effectively cope with (or manage) the number of companies currently involved in the operation.
- When companies are involved in complex operations (Large interior or geographic area, hazardous materials, technical rescues, etc.).
- When companies are operating from tactical positions that the Incident Commander has little or no direct control over (i.e., out of sight).
- When the situation presents special hazards and close control is required over operating companies (i.e., unstable structural conditions, hazardous materials, heavy fire load, marginal offensive situations, etc.).

When establishing a Division/Group, the Incident Commander will assign each Division/Group:

- 1. A supervisor
- 2. Tactical objectives
- 3. A radio designation (Roof Division, Division A)
- 4. The identity of resources assigned to the Division/Group

### <u>Division/Group Guidelines</u> Divisions/Groups will be regulated by the following quidelines:

- It will be the ongoing responsibility of the Incident Commander to assign Divisions/Groups as required for effective emergency operations, this assignment will relate to both geographic divisions and functional groups.
- The Incident Commander shall advise each Division/Group Supervisor of specific tactical objectives. The overall strategy and plan will and should be provided (time permitting) so the Division/Group has some idea of what's going on and how their assignment fits into the overall plan.
- The number of companies assigned to a Division/Group will depend upon conditions within that Division/Group. The Incident Commander will maintain an awareness of the number of companies operating within a Division/Group and the capability of that Division/Group to effectively direct operations. If a Division/Group Supervisor cannot control the resources within the Division/Group, they should notify the Incident Commander so that Division/Group responsibilities can be split or other corrective action taken. In most cases three to seven companies represent the maximum span-of-control for a Division/Group Supervisor.

 The incident scene should be subdivided in a manner that makes sense. This should be accomplished by assigning Divisions to geographic locations (i.e., Roof Division, Division A, etc.) and assigning functional responsibilities to Groups (i.e., Ventilation Group, Salvage Group, etc.).

Division/Group Supervisors will use the Division/Group designation in radio communications (i.e., "Roof Division to Baker IC").

Divisions/Groups will be commanded by Chief Officers, Company Officers, or any other Fire Department member designated by the Incident Commander.

The guideline for span-of-control with Divisions/Groups is five. This applies to Operational Division/Group. Many of the functional responsibilities (Information, Safety, etc.) are preassigned to certain individuals and are driven by standard operating guidelines. These types of functional responsibilities should operate automatically and as such should not be included in the Incident Commander's span-of-control.

Regular transfer of command guidelines will be followed in transferring Division/Group responsibility.

In some cases, a Division/Group Supervisor may be assigned to an area/function initially to evaluate and report conditions and advise the Incident Commander of needed tasks and resources. The assigned officer will proceed to the Division/Group, evaluate and report conditions to the Incident Commander, and assume responsibility for directing resources and operations within his/her assigned area of responsibility.

The Division/Group Supervisor must be in a position to directly supervise and monitor operations. This will require the Division/Group Supervisor to be equipped with the appropriate protective clothing and equipment for their area of responsibility. Division/Group Supervisors assigned to operate within the hazard zone must be accompanied by a partner.

Division/Group Supervisors will be responsible for and in control of all assigned functions within their Division/Group. This requires each Division/Group Supervisor to:

- a. Complete objectives assigned by the Incident Commander.
- b. Account for all assigned personnel.
- c. Ensure that operations are conducted safely.
- d. Monitor work progress.
- e. Redirect activities as necessary.
- f. Coordinate actions with related activities and adjacent Divisions/Groups.
- g. Monitor welfare of assigned personnel.
- h. Request additional resources as needed.
- i. Provide Command with essential and frequent progress reports.
- j. Reallocate resources within the Division/Group.

The Division/Group Supervisor should be readily identifiable and maintain a visible position as much as possible.

The primary function of Company Officers working within a Division/Group is to direct the operations of their individual crews in performing assigned tasks. Company Officers will advise their Division/Group Supervisor of work progress, preferably face-to-face. All requests for additional resources or assistance within a Division/Group must be directed to the Division/Group Supervisor. Division/Group Supervisors will communicate with "Incident Commander."

Each Division/Group Supervisor will keep the Incident Commander informed of conditions and progress in the Division/Group through regular progress reports. The Division/Group Supervisor must prioritize progress reports to essential information only.

The Incident Commander must be advised immediately of significant changes, particularly those involving the ability or inability to complete an objective, hazardous conditions, accidents, structural collapse, etc.

When a company is assigned from Staging to an operating Division/Group, the company will be told to what Division/Group and the name of the Division/Group Supervisor they will be reporting to. The Division/Group Supervisor will be informed of which particular companies or units have been assigned by the Incident Commander. It is then the responsibility of the Division/Group Supervisor to contact the assigned company to transmit any instructions relative to the specific action requested.

Division/Group Supervisors will monitor the condition of the crews operating in their Division/Group. Relief crews will be requested in a manner to safeguard the safety of personnel and maintain progress toward the Division/Group objectives.

Division/Group Supervisors will insure an orderly and thorough reassignment of crews to Responder Rehab. Crews must report to Responder Rehab intact to facilitate accountability.

### **COMMAND STRUCTURE - EXPANDING THE ORGANIZATION**

As a small incident escalates into a major incident, additional organizational support will be required. The Incident Commander can become quickly overwhelmed and overloaded with information management, assigning companies, filling out and updating the tactical worksheets, planning, forecasting, requesting additional resources, taking on the radio, and fulfilling all the other functions of command. The immediate need of the Incident Commander is support. As additional ranking officers arrive on the scene, the ICS organization may be expanded through the involvement of officers and staff personnel to fill Command and General Staff Positions.

Section and Unit level positions within ICS will be activated only when the corresponding functions are required by the incident.

Until such time as a Section or Unit is activated, all functions associated with that Section or Unit will be the responsibility of the Incident Commander or the appropriate Section Chief. It is recommended that two or more units <u>not</u> be combined into a single unit. However, an individual may be assigned responsibility for managing more than one unit. This method of organization allows for easy expansion and demobilization of the system.

The command structure defines the lines of authority, but it is not intended that the transfer of information within ICS be restricted to the chain of command. An individual will receive <u>orders</u> from a superior, but may give information to any position in a different part of the organization within the guidelines specified in the operational guidelines for each position.

The majority of positions within ICS will not be activated until the initial response is determined to be insufficient to handle the situation. When this occurs, qualified personnel are requested through normal dispatching guidelines to fill the positions determined to be required for the type of incident in progress. If it is later determined that a specific position is not needed, the request can be canceled. Some agencies have elected to use a modular form of dispatching; e.g., entire units.

The transition from the initial response to a major incident organization will be evolutionary and positions will be filled as the corresponding tasks are required.

During the initial phases of the incident the Incident Commander normally carries out these four section functions:

1. OPERATIONS

3. LOGISTICS

2. PLANNING

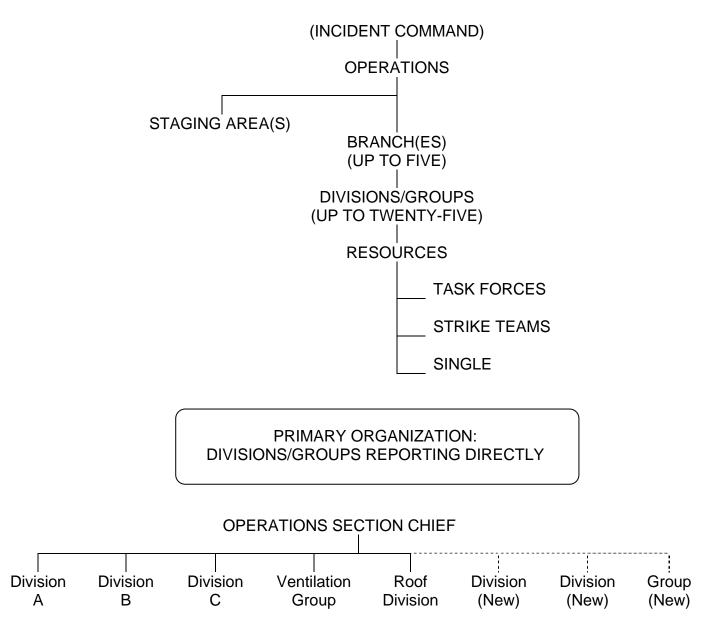
4. FINANCE/ADMINISTRATION

These comprise the General Staff within a fully expanded incident organizational structure.

**Expanding the Organization – Sections** Section level positions can be implemented at any time, based on the needs of the incident. One of the first sections typically implemented is the Operations Section Chief. Other section level positions will be discussed in "Expanding the Incident Command Organization."

The **Operations Section** is responsible for the direct management of all incident tactical activities, the tactical priorities, and the safety and welfare of the personnel working in the Operations Section. The Operations Section Chief uses the appropriate radio channel to communicate strategic and specific objectives to the Branches and/or Divisions/Groups.

The Operations Section is most often implemented (staffed) as a span-of-control mechanism. When the number of Branches, Divisions/Groups exceeds the capability of the Incident Commander to effectively manage, the Incident Commander may staff the Operations Section to reduce their span-of-control and thus transfer direct management of all tactical activities to the Operations Section Chief. The Incident Commander is then able to focus their attention on management of the entire incident rather than concentrating on tactical activities:



### Roles and Responsibilities:

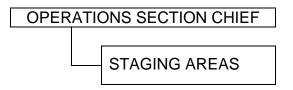
- Manage incident tactical activities
- Coordinate activities with the Incident Commander
- Implement the Incident Action Plan
- Assign resources to tactical level areas based on tactical objectives and priorities
- Build an effective organizational structure through the use of Branches and Divisions/Groups
- Provide tactical objectives for Divisions/Groups
- Control Staging and Air Operations
- Provide for life safety
- Determine needs and request additional resources
- Consult with and inform other Sections and the Incident Command Staff as needed

<u>Operations Section Chief</u>: The Incident Operations Section Chief is responsible for the direct management of all incident tactical activities and should have direct involvement in the preparation of the Incident Action Plan for the period of responsibility.

<u>Staging Areas</u>: Staging Areas are locations designated within the incident area which are used to temporarily locate resources that are available for assignment.

The incident scene can quickly become congested with emergency equipment if this equipment isn't managed effectively. For major or complex operations, the Incident Commander should establish a central Staging Area early and place an officer in charge of Staging. A radio designation of "Staging" should be utilized.

In this expanded organizational structure, Staging reports to the Operations Section Chief. The Operations Section Chief may establish, move and discontinue the use of Staging Areas. All resources within the designated Staging Areas are under the direct control of the Operations Section Chief and should be immediately available. Staging will request logistical support (e.g., food, fuel, sanitation) from the Logistics Section.



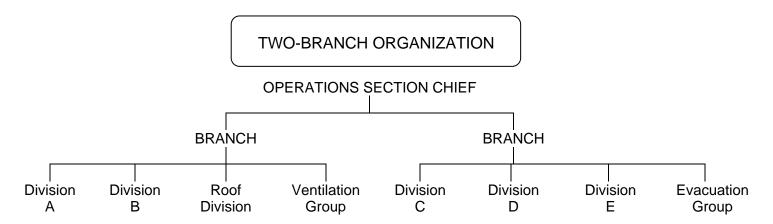
### **Expanding the Organization – Branches**

Divisions/Groups: As previously discussed in this guideline, Divisions/Groups identify tactical level assignments in the command structure. As the span-of-control begins to be excessive, the incident becomes more complex or has two or more distinctly different operations (i.e., Fire, Medical, Evacuation, etc.), the organization can be further sub-divided into Branches.

Branches may be established on an incident to serve several purposes. However, they are not always essential to the organization of the Operations Section.

In general, branches may be established for the following reasons:

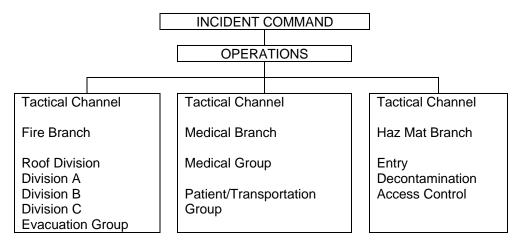
- Span of Control
- Functional
- Multi-Jurisdictional
- The Incident Commander or Operations Section Chief should designate a Multi-Branch structure and allocate the Divisions/Groups within those Branches when the numbers of Divisions/Groups exceed the recommended span-of-control for the Operations Section Chief. In the following example the Operations Section Chief has one group and four Divisions reporting with two additional Divisions and one Group being added. At this point, a two-Branch organization should be formed.



Branches should operate in their area of responsibility on separate radio channels and communicate to Operations on a different channel if possible. The radio designation of Branches should reflect the objective of the Branch when designating functional branches (i.e., Haz Mat Branch, Multi-Casualty Branch, etc.). Tactical Branches are designated numerically (i.e., Branch I, Branch II, Branch III, etc.). When Operations implements Branch Directors, the Division/Group Supervisors should be notified of their new supervisor. This information should include:

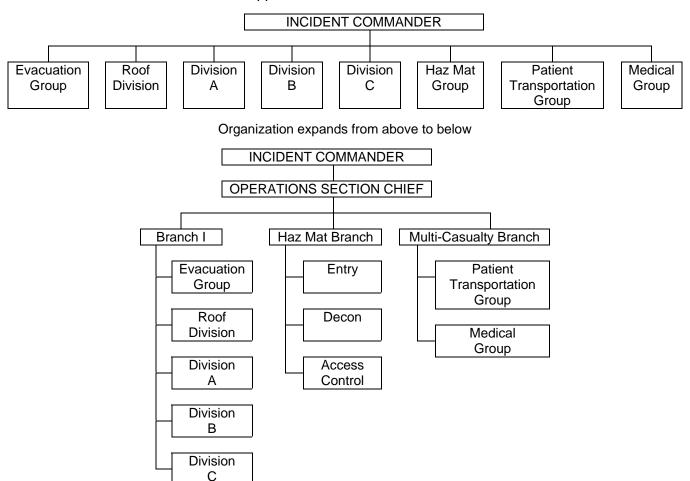
- 1. What Branch the Division/Group is now assigned to
- 2. The radio channel the Branch (Division/Group) is operating on

Radio communications should then be directed from the Division/Group Supervisor to the Branch Directors – instead of Operations. Division/Group Supervisors will relay this information to the companies working in their tactical operating area.

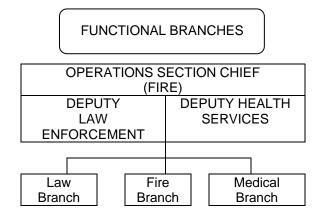


Depending on the situation, the Branch Director may be located at the Incident Command Post or at operational locations. When located at the Incident Command Post, the Branch Director can communicate on a face-to-face basis with the Operations Section Chief and/or Incident Commander. When an incident encompasses a large geographic area, it may be more effective to have the Branch Director in tactical locations. When Branch Directors are sent to tactical positions they should immediately implement command and control guidelines within their Branch. In these situations Operations must assign someone to monitor a "command channel."

Branches are not limited to Operations. Any of the Section Chiefs may recommend the implementation of Branches within their sections with approval of the Incident Commander.

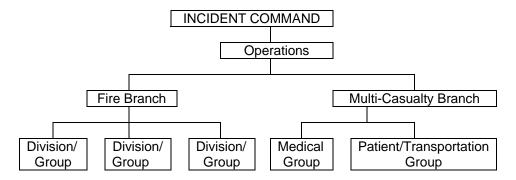


• <u>Functional Branch Structure</u> When the nature of the incident calls for a functional Branch structure, i.e., a major aircraft crash within a jurisdiction, three departments within the jurisdiction (police, fire, and health service) each has a functional Branch operating under the direction of a single Operations Section Chief. In this example, the Operations Section Chief is from the fire department with deputies from police and health services departments. Other alignments could be made depending upon the jurisdiction plan and type of emergency. Note that Incident Command in this situation could be either Single or Unified Command depending upon the jurisdiction.

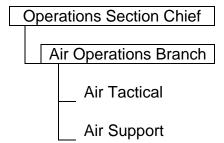


• When the incident is multi-jurisdictional, resources are best managed under the agencies that have normal control over those resources.

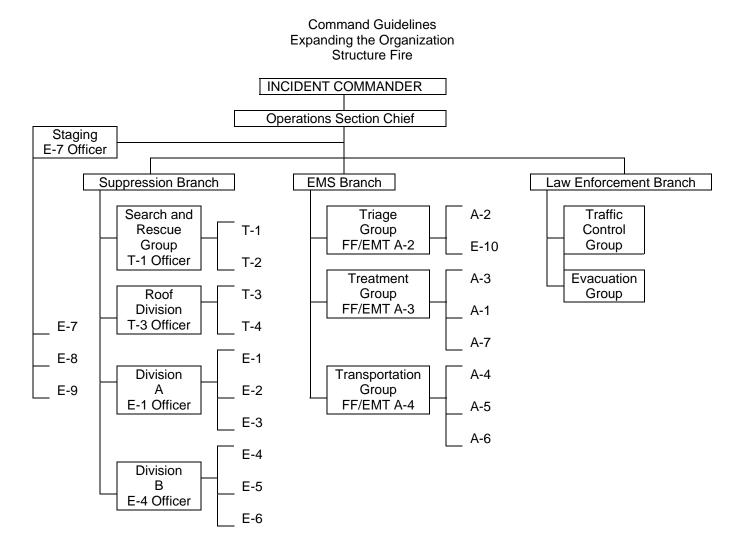
Branches should be utilized at incidents where the span-of-control with Divisions/Groups is maximized, incidents involving two or more distinctly different major management components (i.e., a large fire with a major evacuation, a large fire with a large number of patients). The Incident Commander may elect to assign the Branch Director to forward positions to manage and coordinate activities.



When the incident requires the use of aircraft, such as for the transportation of victims from a multi-casualty incident, high-rise roof top rescue, swiftwater rescue, or wildland fire, the Operations Section Chief should establish the Air Operations organization. The size, organization, and use will depend primarily upon the nature of the incident and the availability of aircraft.



**Expanding the Incident Command Organization** As the organization expands to deal with a major incident, the Incident Commander will need additional Command Post support. The Operations Section Chief (see Page 24) is one of the first to be implemented. The following organizational charts are examples of how ICS can expand to fit the size and complexity of various types of incidents:



**Organizational Hierarchy** The ICS organizational structure develops in a modular fashion based upon the kind and size of an incident. The organization's staff builds from the top down with responsibility and performance placed initially with the Incident Commander. As the need exists four separate Sections can be developed, each with several Units that <u>may be</u> established. The specific organization structure established for any given incident will be based upon the management needs of the incident. If one individual can simultaneously manage all major functional areas, no further areas, no further organization is required. If one or more of the areas requires independent management, an individual is named to be responsible for that area.

For ease of reference and understanding, personnel assigned to manage at each level of the organization will carry a distinctive organizational title:

- INCIDENT COMMANDER
- OFFICER
- SECTION CHIEF
- DIRECTOR
- SUPERVISOR
- UNIT LEADER
- MANAGER
- SINGLE RESOURCE

<u>Incident Commander</u>: Title that refers to person responsible for management of overall incident operations.

<u>Officer</u>: Title that refers to a member of the Command Staff (Public Information Officer, Safety Officer, Liaison Officer).

**Section Chief**: Title that refers to a member of the General Staff (Planning Section Chief, Operations Section Chief, Finance/Administration Section Chief, Logistics Section Chief).

<u>Director</u>: Title that refers to the Positions of Branch Director that is in the Operations Section, or Logistics Section between the Divisions/Groups, and the Operations Section Chiefs (Branch Directors, Air Operations Branch Director, Service Branch Director).


<u>Supervisor</u>: Title that refers to the positions of Division/Group Supervisor that is in the Operations Section and lies between the Branch Director and Strike Team/Task Force Leader.

<u>Leader</u>: Title that refers to a position with supervision and management responsibility of either a group of resources (Strike Team or Task Force) or a unit, such as Ground Support, Medical, Supply, etc.

<u>Manager</u>: Title that refers to the lowest level of supervision within the Logistics Section: Equipment Manager, Base Manager, and Camp Manager. The only exception to this is the Staging Area Manager who reports directly to the Operations Section Chief.

**Single Resource**: Engine Company, truck company with a company officer and crew.

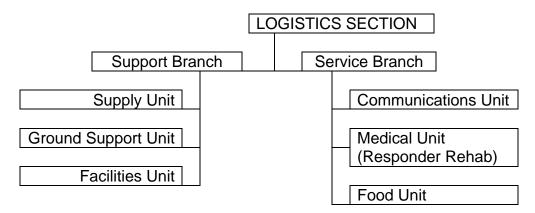
The **Planning Section** is responsible for gathering, assimilating, analyzing, and processing information needed for effective decision-making. Information management is a full-time task at large and complex incidents. The Planning Section serves as the Incident Commander's "clearing house" for information. This allows the Incident Commander's staff to provide information instead of having to deal with dozens of information sources. Critical information should be immediately forwarded to the Incident Commander (or whoever needs it). Information should also be used to make long range plans. The Planning Section Chief's goal is to plan ahead of current events and to identify the need for resources before they are needed:



### Roles and Responsibilities:

- Evaluate current strategy and plan with the Incident Commander.
- Maintain resource status and personnel accountability.
- Refine and recommend any needed changes to plan with Operations input.
- Evaluate incident organization and span-of-control.
- Forecast possible outcome(s).
- Evaluate future resource requirements.
- Utilize technical assistance as needed.
- Evaluate tactical priorities, specific critical factors, and safety.
- Gather, update, improve, and manage situation status with a standard systematic approach.
- Coordinates with any needed outside agencies for planning needs.
- Plan for incident demobilization.
- Maintain incident records.

The **Logistics Section** is the support mechanism for the organization. Logistics provides services and support systems to all the organizational components involved in the incident including facilities, transportation, supplies, equipment maintenance, fueling, feeding, communications, and medical services, including Responder Rehab.



### Roles and Responsibilities:

- Provide for medical aid for incident personnel and manage Responder Rehab.
- Coordinate immediate critical incident stress debriefing function.
- Provide and manage any needed supplies or equipment.
- Forecast and obtain future resource needs (coordinate with the Planning Section).
- Provide for communications plan and any needed communications equipment.
- Provide fuel and needed repairs for equipment.
- Obtain specialized equipment or expertise per the Incident Commander.
- Provide food and associated supplies.
- Secure any needed fixed or portable facilities.
- Provide any other logistical needs as requested by the Incident Commander.
- Supervise assigned personnel.

The **Finance/Administration Section** is established on incidents when the agency(ies) who are involved have a specific need for financial services. Not all agencies will require the establishment of a separate Finance/Administration Section. In some cases where only one specific function is required; e.g., cost analysis, that position could be established as a Technical Specialist in the Planning Section:

FINANCE/ADMINISTRATION SECTION			
	Time Unit		
	Procurement Unit		
	Compensation/Claims Unit		
	Cost Unit		

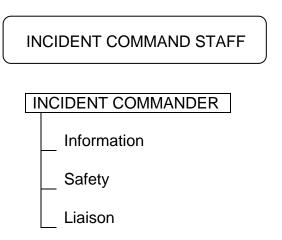
### Roles and Responsibilities:

- Procurement of services and/or supplies from sources within and outside the Fire Department or City as requested by the Incident Commander (coordinates with Logistics).
- Documenting all financial costs of the incident.
- Documenting for possible cost recovery for services and/or supplies.
- Analyzing and managing legal risk for incidents (i.e., hazardous materials clean up).
- Document for compensation and claims for injury.

The Finance/Administration Section is responsible for obtaining any and all needed incident documentation for potential cost recovery efforts.

<u>The Incident Commander</u> Role and Responsibilities after activation of an Operations Section Chief

Once the Operations Section is in place and functioning, the Incident Commander's focus should be on the strategic issues, overall strategic planning and other components of the incident. This focus is to look at the "big picture" and the impact of the incident from a broad perspective. The Incident Commander should provide direction, advice, and guidance to the Command and General Staff in directing the tactical aspects of the incident.



### Roles and Responsibilities:

- Review and evaluate the plan, and initiate any needed changes.
- Provide ongoing review of the overall incident (THE BIG PICTURE).
- Select priorities.
- Provide direction to the Command and General Staff.
- Review the organizational structure, initiate change or expansion to meet incident needs.
- Stage Command and General Staff functions as necessary.
- Establish liaison with other internal agencies and officials, outside agencies, property owners and/or tenants.

<u>Command Staff</u> Command staff positions are established to assume responsibility for key activities that are not a part of the line organization. Three specific staff positions are identified:

- Information Officer
- Safety Officer
- Liaison Officer

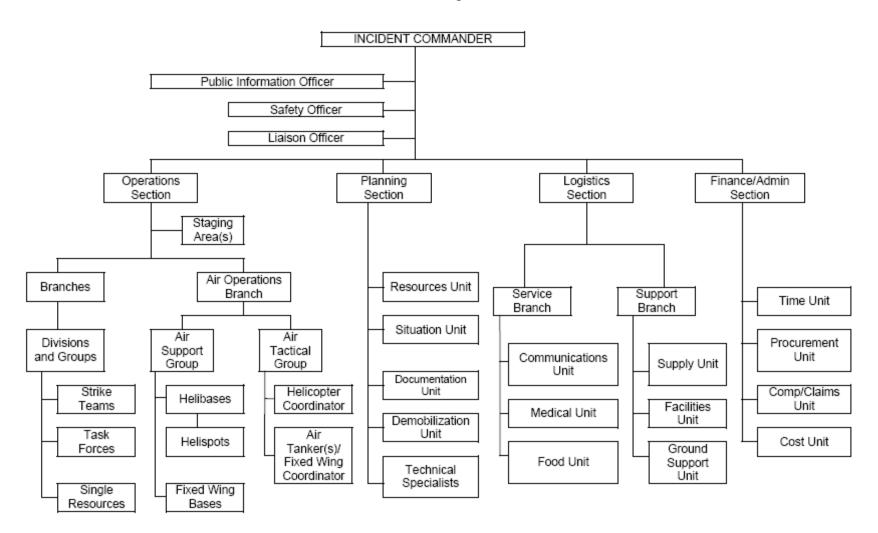
Additional positions might be required, depending upon the nature and location of the incident or requirements established by Incident Command.

<u>Information Officer</u> The Information Officer's function is to develop accurate and complete information regarding incident cause, size, current situation, resources committed, and other matters of general interest. The Information Officer will normally be the point of contact for the media and other governmental agencies that desire information <u>directly from the incident</u>. In either a single or unified Command structure, only one Information Officer would be designated. Assistants may be assigned from other agencies or departments involved.

<u>Safety Officer</u> The Safety Officer's function at the incident is to assess hazardous and unsafe situations and develop measures for assuring personnel safety. The Safety Officer has emergency authority to stop and/or prevent unsafe acts. In a Unified Command structure, a single Safety Officer would be designated. Assistants may be required and may be assigned from other agencies or departments making up the Unified Command including the need for Responder Rehabilitation assessment.

<u>Liaison Officer</u> The Liaison Officer's function is to be a point of contact for representatives from other agencies. In a Single Command structure, the representatives from assisting agencies would coordinate through the Liaison Officer. Under a Unified Command structure, representatives from agencies <u>not</u> involved in the Unified Command would coordinate through the Liaison Officer. Agency representatives assigned to an incident should have authority to speak on all matters for their agency.

## Expanded Organization Incident Management



#### **UNIFIED COMMAND**

<u>Command – Single and Unified</u> The Incident Commander is responsible for overall management of the incident. Command also includes certain staff functions. The command function within the ICS may be conducted in two general ways:

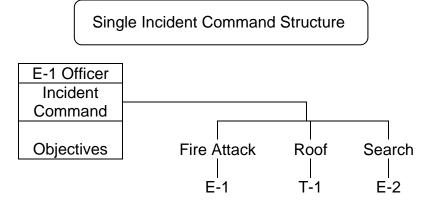
- Single Command
- Unified Command

<u>Single Command – Incident Commander</u> Within a jurisdiction in which an incident occurs and when there is no overlap of jurisdictional boundaries involved, a single Incident Commander will be designated by the jurisdictional agency to have overall management responsibility for the incident.

The Incident Commander will prepare incident objectives that, in turn, will be the foundation upon which subsequent action planning will be based. The Incident Commander will approve the final action plan and approve all requests for ordering and releasing of primary resources. The Incident Commander may have a deputy. The deputy should have the same qualifications as the Incident Commander and may work directly with the Incident Commander, be a relief, or perform certain specific assigned tasks.

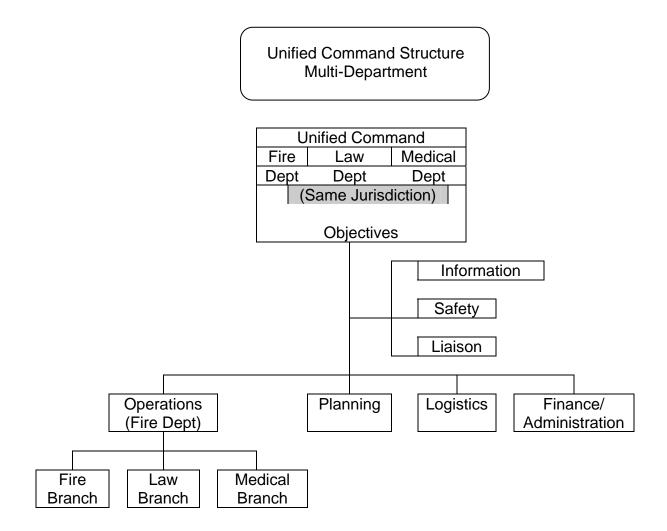
In an incident with a single jurisdiction where the nature of the incident is primarily a responsibility of one agency; e.g., fire, the deputy may be from the same agency. In a multi-jurisdictional incident or one which threatens to be multi-jurisdictional, the deputy role may be filled by an individual designated by the adjacent agency. More than one deputy could be involved. Another way of organizing to meet multi-jurisdictional situations are described under Unified Command.

This figure depicts an incident with Single Incident Command authority:

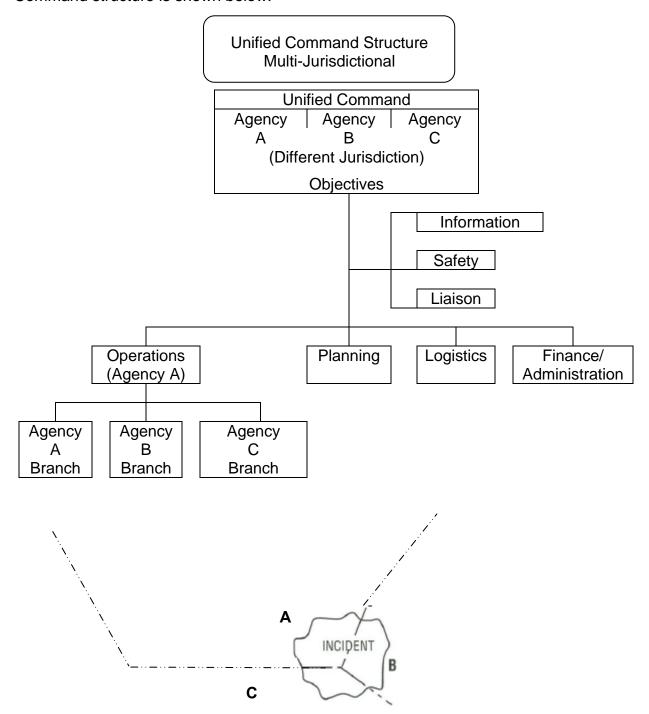


**<u>Unified Command</u>** A Unified Command structure is called for under the following conditions:

The incident is totally contained within a single jurisdiction, but more than one department
or agency shares management responsibility due to the nature of the incident or the kinds
of resources required; i.e., a passenger airliner crash within a national forest. Fire, medical,
and law enforcement all have immediate but diverse objectives. An example of this kind of
Unified Command structure is depicted below:



 The incident is multi-jurisdictional in nature; i.e., a major flood. An example of this Unified Command structure is shown below:



<u>Single/Unified Command Differences</u> The primary differences between the Single and Unified Command structures are:

• In a Single Command structure, a single Incident Commander is solely responsible, within the confines of their authority, to establish objectives and overall management strategy associated with the incident. The Incident Commander is directly responsible for follow-through to ensure that all functional area actions are directed toward accomplishment of the strategy. The implementation of planning required to effect operational control will be the responsibility of a single individual (Operations Section Chief) who will report directly to the Incident Commander.

In a Unified Command structure, the individuals designated by their jurisdictions or by departments within a single jurisdiction must jointly determine objectives, strategy and priorities. As in a Single Command structure, the Operations Section Chief will have responsibility for implementation of the plan. The determination of which agency or department the Operations Section Chief represents must be made by mutual agreement of the Unified Commanders. It may be done on the basis of greatest jurisdictional involvement, number of resources involved, by existing statutory authority or by mutual knowledge of the individual's qualifications.

#### APPENDIX A - GLOSSARY OF TERMS

**Agency Representative** Individual assigned to an incident from an assisting or cooperating agency who has been delegated full authority to make decisions on all matters affecting that agencies participation at the incident. Agency Representatives report to the Incident Liaison Officer.

**Allocated Resources** Resources dispatched to an incident that have not yet checked in with the Incident Commander.

**Ambulance** A Ground vehicle providing patient transport capability, specified equipment capability, and personnel (basic life support ambulance or advanced life support ambulance, etc.).

**Assigned Resources** Resources checked in and assigned work tasks on an incident.

**Assisting Agency** An agency directly contributing suppression, rescue, support, or service resources to another agency.

**Available Resources** Resources assigned to an incident and available for an assignment.

**Base** That location at which the primary logistics functions are coordinated and administered (Incident name or other designator will be added to the term "Base."). The Incident Command Post may be co-located with the base. There is only one base per incident.

**Branch** That organizational level having functional/geographic responsibility for major segments of incident operations. The Branch level is organizationally between Section and Division/Group.

**Brush Patrol** A light, mobile vehicle having limited pumping and water capacity for off-road operations.

**Clear Text** The use of plain English in radio communications transmissions. No Ten Codes or agency specific codes are used when using Clear Text.

**Command Post (ICP)** That location at which primary incident command functions are executed, usually co-located with the Incident Base.

**Command Staff** The Command Staff consists of the Information Officer, Safety Officer, and Liaison Officer who report directly to the Incident Commander.

**Command** The act of directing, ordering, and/or controlling resources by virtue of explicit legal, agency, or delegated authority.

**Communications Unit** Functional Unit within the Service Branch of the Logistics Section. This unit is responsible for the incident communications plan, the installation and repair of communications equipment, and operation of the Incident Communications Center. Also may refer to a vehicle (trailer or mobile van) used to provide the major part of an Incident Communications Center.

**Company Officer** The individual responsible for command of a Company. This designation is not specific to any particular fire department rank (may be a Firefighter, Lieutenant, Captain, or Chief Officer if responsible for command of a single Company).

**Company** A ground vehicle providing specified equipment capability and personnel (Engine Company, Truck Company, Rescue Company, etc.).

**Compensation/Claims Unit** Functional Unit within the Finance/Administrative Section. Responsible for financial concerns resulting from injuries or fatalities at incident.

**Cooperating Agency** An agency supplying assistance other than direct suppression, rescue, support, or service functions to the incident control effort (Red Cross, law enforcement agency, telephone company, etc.).

**Cost Unit** Functional Unit within the Finance/Administration Section. Responsible for tracking costs, analyzing cost data, making cost estimates, and recommending cost-saving measures.

**Crew** A specific number of personnel assembled for an assignment such as search, ventilation, or hose line deployment and operations. The number of personnel in a crew should not exceed recommended span-of-control guides (three to seven). A Crew operates under the direct supervision of a Crew Leader.

**Demobilization Unit** Functional Unit within the Planning Section. Responsible for assuring orderly, safe, efficient demobilization of resources committed to the incident.

**Director** ICS title for individuals responsible for command of a Branch.

**Dispatch Center** A facility from which resources are directly assigned to an incident.

**Division** That organization level having responsibility for operations within a defined geographic area. The Division level is organizational between Single Resources, Task Force, or the Strike Team and the Branch.

**Documentation Unit** Functional Unit within the Planning Section. Responsible for recording/protecting all documents relevant to incident.

**Engine Company** A ground vehicle providing specified levels of pumping, water, hose capacity and personnel.

**Facilities Unit** Functional Unit within the Support Branch of the Logistics Section. Provides fixed facilities for incident. These facilities may include the Incident Base, feeding areas, sleeping areas, sanitary facilities, and a formal Incident Command Post.

**Finance/Administration Unit** Responsible for all costs and financial actions of the incident. Includes the Time Unit, Procurement Unit, Compensation/Claims Unit, and the Cost Unit.

**Food Unit** Functional Unit within the Service Branch of the Logistics Section. Responsible for providing meals for personnel involved with incident.

**General Staff** The group of incident management personnel comprised of the Operations Section Chief, Planning Section Chief, Logistics Section Chief, and Finance/Administration Section Chief.

**Ground Support Unit** Functional Unit within the Support Branch of the Logistics Section. Responsible for fueling/maintaining/repairing vehicles and the transportation of personnel and supplies.

**Group** That organizational level having responsibility for a specified functional assignment at an incident (ventilation, salvage, water supply, etc.).

**Incident Action Plan (IAP)** The strategic goals, tactical objectives, and support requirements for the incident. All incidents require an action plan. For simple incidents, the action plan is not usually in written form. Large or complex incidents will require that the action plan be documented in writing.

**Incident Command System (ICS)** An Incident Management System with a common organizational structure with responsibility for the management of assigned resources to effectively accomplish stated objectives pertaining to an incident.

**Incident Commander (IC)** The individual responsible for the management of all incident operations.

**Information Officer** Responsible for interface with the media or other appropriate agencies requiring information direct from the incident scene. Member of the Command Staff.

**Initial Attack** Resources initially committed to an incident.

Ladder Company See Truck Company.

**Leader** The individual responsible for command of a Task Force, Strike Team, or Functional Unit.

**Liaison Officer** The point of contact for assisting or coordinating agencies. Member of the Command Staff.

**Logistics Section** Responsible for providing facilities, services, and materials for the incident. Includes the Communications Unit, Medical Unit, and Food Unit within the Service Branch and the Supply Unit, Facilities Unit, and Ground Support Unit within the Support Branch.

**Medical Unit** Functional Unit within the Service Branch of the Logistics Section. Responsible for providing emergency medical treatment of emergency personnel. This Unit does not provide treatment for civilians.

**Officer** The Command Staff positions of Safety, Liaison, and Information.

**Operational Period** The period of time scheduled for execution of a given set of operations actions as specified in the Incident Action Plan.

**Operations Section** Responsible for all tactical operations at the incident. Includes up to 5 Branches, 25 Divisions/Groups, and 125 Single Resources, Task Forces, or Strike Teams.

**Out-of-Service Resources** Resources assigned to an incident but unable to respond for mechanical, rest, or personnel reasons.

**Planning Meeting** A meeting, held as needed throughout the duration of an incident, to select specific strategies and tactics for incident control operations and for service and support planning.

**Planning Section** Responsible for the collection, evaluation, dissemination, and use of information about the development of the incident and the status of resources. Includes the situation, Resource, Documentation, and Demobilization Units as well as Technical Specialists.

**Procurement Unit** A functional Unit within the Finance/Administration Section. Responsible for financial matters involving vendors.

**Reporting Locations** Any one of six facilities/locations where incident-assigned resources may check in. Locations are: Incident Command Post – Resources Unit, Base, Camp, Staging Area, Helibase, or Division/Group Supervisor for direct line assignments (Check in at one location only).

**Rescue Company** A ground vehicle providing specified rescue equipment, capability, and personnel.

**Resource Unit** Functional Unit within the Planning Section. Responsible for recording the status and accounting of resources committed to incident and evaluation of: resources currently committed to incident, the impact that additional responding resources will have on incident, and anticipated resource needs.

**Resources** All personnel and major items of equipment available, or potentially available, for assignment to incident tasks on which status is maintained.

**Responder Rehab (ilitation)** That function and location that shall include medical evaluation and treatment, food and fluid replenishment, and relief from extreme climatic conditions for emergency responders, according to the circumstances of the incident.

**Safety Officer** Responsible for monitoring and assessing safety hazards, unsafe situations, and developing measures for ensuring personnel safety. Member of the Command Staff.

**Section** That organization level having functional responsibility for primary segments of incident operations, such as: Operations, Planning, Logistics, Finance/Administration. The Section level is organizationally between Branch and Incident Commander.

**Section Chiefs** Title that refers to a member of the General Staff (Planning Section Chief, Operations Section Chief, Finance/Administration Section Chief, Logistics Section Chief).

**Service Branch** A Branch within the Logistics Section. Responsible for service activities at incident. Components include the Communications Unit, Medical Unit, and Food Unit.

**Single Resource** An individual Company or Crew.

**Situation Unit** Functional Unit within the Planning Section. Responsible for analysis of situation as it progresses. Reports to Planning Section Chief.

**Staging Area** That location where incident personnel and equipment are assigned on an immediately available status.

**Strategic Goals** The overall plan that will be used to control the incident. Strategic goals are broad in nature and are achieved by the completion of tactical objectives.

**Strike Team** Five (5) of the same kind and type of resources with common communications and a leader.

**Supervisor** Individuals responsible for Command of a Division/Group.

**Supply Unit** Functional Unit within the Support Branch of the Logistics Section. Responsible for ordering equipment/supplies required for incident operations.

**Support Branch** A Branch within the Logistics Section. Responsible for providing the personnel, equipment, and supplies to support incident operations. Components include the Supply Unit, Facilities Unit, and Ground Support Unit.

**Tactical Objectives** The specific operations that must be accomplished to achieve strategic goals. Tactical objectives must be both specific and measurable. Tactical level officers are Division/Group.

**Task Force** A group of any type and kind of resources with common communications and a leader assembled for a specific mission (not to exceed five resources).

**Technical Specialists** Personnel with special skills who are activated only when needed. Technical Specialists may be needed in the areas of fire behavior, water resources, environmental concerns, resource use, and training. Technical Specialists report initially to the Planning Section but may be assigned anywhere within the ICS organizational structure as needed.

**Time Unit** A functional Unit within the Finance/Administration Section. Responsible for record- keeping of time for personnel working at incident.

**Truck Company** A ground vehicle providing an aerial ladder or other aerial device and specified portable ladders and equipment capability and personnel.

**Unit** That organization element having functional responsibility for a specific incident's Planning, Logistics, or Finance/Administration activity.

**Water Tender** Any ground vehicle capable of transporting specified quantities of water.

#### **Appendix B – Integrated Communications**

Communications at the incident are managed through the use of a common communications plan and an incident-based communications center established solely for the use of tactical and support resources assigned to the incident. All communications between organizational elements at an incident should be in plain English ("clear text"). No codes should be used and all communications should be confined only to essential messages. The Communications Unit is responsible for all communications planning at the incident. This will include incident-established radio networks, on-site telephone, public address, and off-incident telephone/microwave/radio systems.

**Radio Networks** Radio networks for large incidents will normally be organized as follows:

Command Net	This net should link together: Incident Command, key staff members, Section Chiefs, Division and Group Supervisors.
Tactical Nets	There may be several tactical nets. They may be established around agencies, departments, geographical areas, or even specific functions. The determination of how nets are set up should be a joint Planning/Operations function. The Communications Unit Leader will develop the plan.
Support Net	A support net will be established primarily to handle status-changing for resources as well as for support requests and certain other non-tactical or command functions.
Ground-to-Air Net	A ground-to-air tactical net may be designated or regular tactical nets may be used to coordinate ground-to-air traffic.
Air-to-Air Net	Air-to-air nets will normally be pre-designated and assigned for use at the incident.

Appendix C
Sample Tactical Worksheets

### **Resource and Situation Status Record**

Sample 1 – Front Side

Single Story Structure/Brush and Grass

Time/Alarm	Address Unit No.	Inc. No.	Date		
Time/Scene	Occupancy-Size/Type	Property Loss	Property Loss		
First Scene	DBA/Occupant Telephone	Contents Loss			
Agent Appl.	Owner Telephone	Civ. Inj.	Civ. Fatal.		
Knockdown	Owner Address	F.D. Inj.	F.D. Fatal.		

ENR.	ONS	Assignment	AVI
L	l	l	

Assignments					
IC	Plans				
Operations	Logistics				
Lobby	Staging				
Base					

Media Contact	Helicopters	Heavy Utility
ICP and Base Location	Helicopter Support	Public Utilities
Police	Tractors	Field Phones
Emergency Air	Command Unit	Food Service
Chief Officers	Scat	Weather
EMS	Mobile Lab	Arson Unit
Rescue Ambulance	Form Carrier	
PIO	Emergency Lighting	

### **Resource and Situation Status Record**

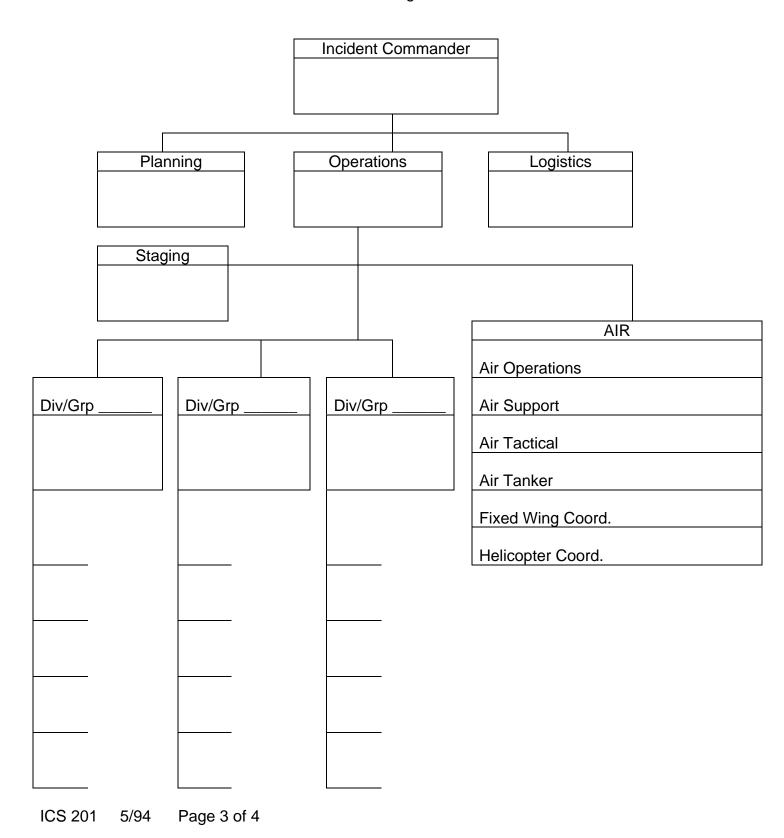
Sample 1 – Back Side	Multi-Story Structure

Sample 1 – Bac	k Side			Multi-St	ory Structure	)			
Time/Alarm		Address Unit No.			Inc. No.		Date		
Time/Scene		Occupancy-Size/Type			Property Loss				
First Scene		DBA/Occupan Telephone	DBA/Occupant				Contents Loss		
Agent Appl.		Owner Telephone				Civ. Inj.		Civ. Fatal.	
Knockdown		Owner Addres	SS			F.D. Inj.		F.D. Fatal.	
ENR	ONS	Assignment		AVI	,	Situation		Resources	
					10	А	ssig	inments	
					IC			Plans	
					Operations	5		Logistics	
					Lobby			Staging	
					Base				
Media Contact	:			Rescue/Ev	acuation			Salvage	
ICP and Base	Location			Recon				Field Phones	
Police	Police Helicopte			Helicopters	5			Public Utilities	
Emergency Air Ven			Ventilation Foo		Food Service				
Chief Officers Air C		Air Conditioning Ars		Arson Unit					
EMS Stairwell		Stairwells							
Rescue Ambulance Eleva		Elevators							
PIO Stan			Standpipe	ndpipe Supply					

INCIDENT BRIEFING ICS 201 5/94	Incident Name	2. Date Prepared	3. Time Prepared
	4. Map	Sketch	
Page 1 of 4	8. Prepared by (Name	and Position)	
		·	

7. Summary of Current Objectives and Actions
CURRENT OBJECTIVES:
CURRENT ACTIONS:
ICS 201 5/94 Page 2 of 4

# 6. Current Organization



		Resou	rces Sun	nmary		
Resources Ordered	Resource Identification	ETA	On Scene √	Location/Assignment		
ICS 201 5/94 Page 4 of 4						